FLUSH-MOUNTING METER KIT WITH SHUT-OFF VALVES

K4CC

COMPACT PRACTICAL TO INSTALL "SOFT TURN" ANTI-JAMMING TECHNOLOGY "TOP ENTRY" REMOVABLE BALL







APPLICATIONS

- · For hot and cold drinking water.
- · For measuring and monitoring submetering consumption.
- · Suitable for installation in masonry and plasterboard constructions (minimum thickness 100 mm).

TECHNICAL DATA

Temperature	+5 °C ÷ +90 °C
Pressure	PN 10 (10 bar)
Connections	Fastec
	DIN EN 13828 W570-1
Reference standards	KTW-BWGL
	ACS
	PZH



FEATURES

- Flush-mounting metering kit with shut-off valves.
- DN15 "Top Entry" valve with full flow, removable ball and "Soft Turn" anti-jamming technology, even after long periods of inactivity without the need for periodic activation.
- Valve with optional ∈100 electric actuator.
- For volumetric meters, SJ EVO Q₂ 2.5 m³/h max.
- Pre-assembled in a serviceable sandwich box with knock-outs on all four sides.
- Design faceplate with magnetic closure, available in a range of finishes.
- Plumbing connection with FASTEC® quick coupling.
- · Available with one or two pre-assembled volumetric meters, or alternatively with connection joint.
- Radio or cable communication modules (M-BUS or LoRaWan) available for remote metering.

∆TECO

K4CC FLUSH-MOUNTED METER KIT WITH SHUT-OFF VALVES



K4CC "MONO" flush-mounting metering kit with single volumetric meter



Includes:

- · 1 valve with removable ball and control lever for optional motor
- . Non-return valve in the outlet fitting
- Box 280 x 186 x 85 mm
- Volumetric meter, SJ EVO Q₂ 2.5 m³/h
- Fixing brackets
- · Site protection cover

4	Does	not	incl	ud

- Cover flap D03 (see below) • Fastec fittings (page 44)
- €100 electric actuator (page 46)
- Communication modules (page 47)

		Connections		
Kit code	DN	FASTEC®	Meter	Pack
K4CCDF10100	DN15		SJ EVO - Q ₃ 2.5 m³/h - L. 80	5
		See page 44		

- 1 Optionally available with EVO M-Bus wireless radio meter module.
- · Versions without non-return valve available on request.

K4CC "MONO" flush-mounting metering kit with joint





- · Non-return valve in the outlet fitting
- Box 280 x 186 x 85 mm
- Joint L. 80 mm
- Fixing brackets
- · Site protection cover

1 valve with removable ball and control	
lever for ontional motor	

- Cover flap D03 (see below) • Fastec fittings (page 44)
- €100 electric actuator (page 46)

		Connections			
Kit code	DN	FASTEC®	Joint	Pack	
K4CCDF10200	DN15	FIB	Ø3/4" - L. 80 mm	5	
		See page 44			

1 Versions without non-return valve available on request.

Faceplate with magnetic closure for K4CC "MONO"



Includes:

• Fixing screws

Code	Finish	Pack
KPLD0301600	White	5
KPLD0301M00	Polished chrome	1
KPLD0301800	Silver	1
KPLD0301A00	Black Soft Touch	1

K4CC "DUO" flush-mounting metering kit with two volumetric meters



Includes:

Does not include:

- 2 valves with removable ball and control knob for optional motor
- Non-return valves in the outlet fittings
- Box 310 x 210 x 85 mm
- 2 meters, SJ EVO Q₂ 2.5 m³/h
- Fixing brackets
- · Site protection cover

- Cover flap E03 (see below)
- Fastec fittings (page 44) • €100 electric actuator (page 46)
- Communication modules (page 47)

		Connections		
Kit code	DN	FASTEC®	Meter (x2)	Pack
K4CCEF10100	DN15	FIB	SJ EVO - Q ₃ 2.5 m ³ /h - L. 80	5
		See page 44		

- Optionally available with EVO M-Bus wireless radio meter module.
- · Versions without non-return valve available on request.

K4CC "DUO" flush-mounting metering kit with joints



Includes:



- 2 valves with removable ball and control knob for optional motor
- . Non-return valves in the outlet fittings
- Box 310 x 210 x 85 mm
- Joints L. 80/110 mm
- · Fixing brackets
- · Site protection cover

Does	not	inc	ude:
	_		FOO

- Cover flap E03 (see below)
- Fastec fittings (page 44)
- €100 electric actuator (page 46)
- Connections Kit code DN Joint (x2) Pack FASTEC® K4CCEF10200 Ø3/4" - L. 80 mm DN15 F13 5 K4CCEF10300 DN15 FIB Ø3/4" - L. 110 mm 5 See page 44

1 Versions without non-return valve available on request.

E03 Faceplate with magnetic closure for K4CC "DUO"



Includes:

· Fixing screws

Code	Finish	Pack
KPLE0301600	White	5
KPLE0301M00	Polished chrome	1
KPLE0301800	Silver	1
KPLE0301A00	Black Soft Touch	1

∆ TECO

FASTEC ADAPTERS AND FITTINGS

FOR K4CC FLUSH-MOUNTED METER KIT WITH SHUT-OFF VALVES

Fastec adapters and fittings for K4CC "MONO" and K4CC "DUO"

20

Fastec Fittings Description Code Pack RF12210100 == 90° 10 **Dual joint Twin** KA00F10001

KA00K00002 FIE Plug

Threaded fittings	

	Code	Description	Pack
	KA00K00003	►1 M x R 1/2"	10
	KA00K00013	►1 M x R 3/4"	10
70	RF12101000	⋿1 M x Rp 1/2"	10
	RF12111000	⋿1 M x Rp 3/4"	10
	RF122F0100	M 90° x R 1/2"	10
	RF122F0200	M 90° x Rp 1/2″	10

R (male) and Rp (female) threaded connections in accordance with EN 10226-1 and G threaded connections in accordance with ISO 228-1.


Pipe Ø x Thickness Code Pack **⊏**1**□ M** 16 x 1.8 10 RF12100100 RF12100200 **■ M** 20 x 1.5 10 **EXPANSION** RF12100300 **■ M** 25 x 2.3 5 RF13M1210301 **□ M** 12 x 1.1 10 **⊏**1**≡ M** 16 x 1.5 10 RF13M1610301 AXIAL CRIMP RF13M2010301 **⊏**1**≡ M** 20 x 1.9 10 RF13M1210401 =13 M 12 x 1.1 10 **□ M** 16 x 1.5 RF13M1610401 10 RADIAL CRIMP

=13 M 20 x 1.9

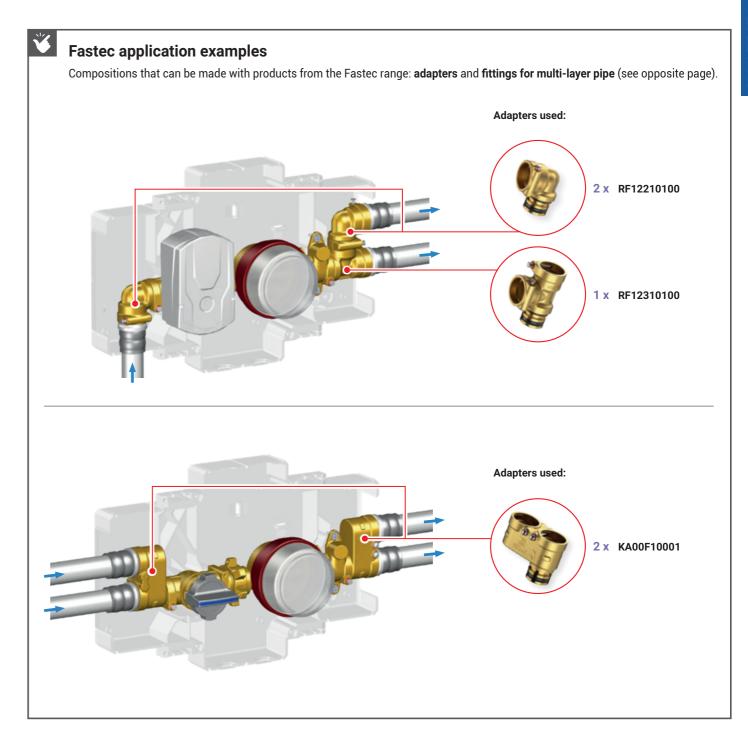
Fittings for multi-layer pipes Pipe Ø x Thickness Pack Code RF13M16101VA =13 M 16 x 2.0 RF13M16102VA **F**1**= M** 16 x 2.25 **F**1**■ M** 20 x 2.0 10 RF13M20101VA RF13M20102VA **⊏**1**≡ M** 20 x 2.5 10 RF13M26101VA **⊏**1**≡ M** 26 x 3.0 5 **☐ M** 16 x 2.0 511115MP 5 511116MP **□ M** 16 x 2.25 5 511118MP **■ M** 20 x 2.0 5 511119MP **■ M** 20 x 2.25 5 511120MP **■ M** 20 x 2.5 5 511121MP **□ M** 25 x 2.5 5 511122MP **■ M** 26 x 3.0 1651039 **■ M** 16 x 2.0 10 1651040 **□ M** 20 x 2.0 10 TIEMME 1651041 **□ M** 26 x 3.0 1650 SERIES 10 39342 **■ M** 16 x 2.0

39344

SAFETY



☐ M 20 x 2.0

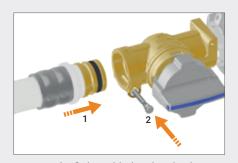




THE FAST AND SECURE PLUMBING CONNECTION

Plumbing connection with pin locking (page 6).

□□ DN 15 Equivalent to 1/2"



- 1. Insert the fitting with the pin raised.
- 2. Lower the locking pin to complete the connection.

∆ TECO

RF13M2010401

Fittings for PEX pipes

€100 ON/OFF ELECTRIC ACTUATOR

FOR K4CC FLUSH-MOUNTED METER KIT WITH SHUT-OFF VALVES



€100 ON/OFF electric actuator

Include

- €100 ON/OFF electric actuator
- 1.25 m cable with Molex Micro-Fit connector


	1	
cit!	1	
18	1	1
	1	

	Code	Voltage	Auxiliary microswitch position	Pack
٥	E1045100	AC 110 ÷ 230 V 50-60 Hz	With valve closed	1
	E1046100	AC/DC 24 V 50-60 Hz	with valve closed	

INSTALLATION EXAMPLE OF €100 ELECTRIC ACTUATOR



Once the electrical connection has been made, the valve can be motorised using the €100 electric actuator, optimised by TECO in terms of size, low consumption and quietness.



Insert the cable provided with the connector into the €100 electric actuator.



Remove the handle and insert the €100 electric actuator into the valve seat with light pressure.



€100 electric actuator installed and ready to operate.

See page 96



ACCESSORIES

FOR K4CC FLUSH-MOUNTED METER KIT WITH SHUT-OFF VALVES

Optional 3 metre cable for €100 electric actuator



Code	Description	Pack
KA00K00014	Kit of 6P X 3M cable + Micro-Fit connector	1

Communication modules for remote meter reading

The volumetric meter can be equipped with communication modules for remote metering.















Code	Description	Pack	
KA00CC0001	EVO 868 MHz LoRaWAN Radio Module	1	
KA00CC0002	EVO 868 MHz Wireless M-Bus Radio Module	1	
KA00CC0003	M-Bus EVO module	1	
KA00CC0004	Pulse Evo module	1	

Volumetric meter



Code	Description	DN.	Pack
KA00CC0005	SJ EVO meter - Q_3 2.5 m 3 /h - L. 80 mm - G 3/4" Suitable for operation with hot and cold water	15	1

Spare parts for K4CC "MONO" and K4CC "DUO"

See page 166, or visit the website for all product information.



47 **♦ TECO**