




PRE-ASSEMBLED FLUSH-MOUNTING MULTIPLE SHUT-OFF DOMESTIC WATER MANIFOLD KIT

AS BEFORE, MORE THAN BEFORE







As before, more than before





*Expandable by adding Fastec T or Boost valve

FEATURES

- K4.3 compact flush-mounting domestic water distribution manifold kit.
- Shut-off valves on the individual outlets.
- Different configurations up to 7 cold + 6 hot outlets.
- Design faceplate with magnetic closure, available in a range of finishes.
- Full port valves with removable ball and "Soft Turn' ANTI-JAMMING control.
- Pre-assembled in a serviceable sandwich box with knock-outs on all four sides.
- Identification of utilities with stickers to be applied to the control hand wheel or inside the faceplate.
- Pipe connections using the fast system FASTEC®

APPLICATIONS

- For hot and cold drinking water
- Renovations / new buildings
- Plasterboard/masonry walls.
 Minimum thickness 10 cm

TECHNICAL DATA

Pressure: PN 10 (10 bar)

Temperature: +5 °C / +90 °C

Valve certification: DIN DVGW EN 13828

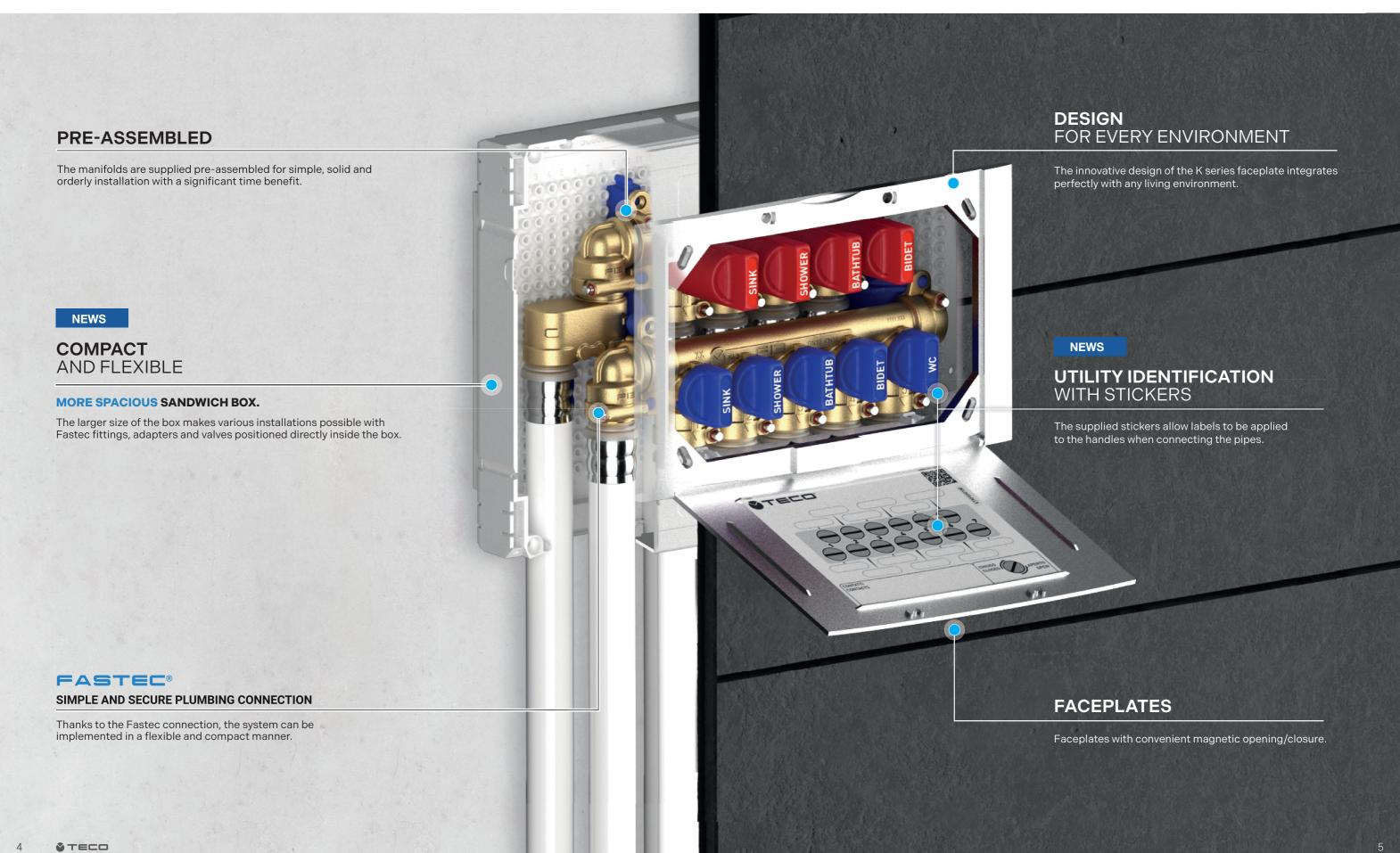
Material certification: KTW-BWGL



Patent pending

NEW K4.3 MANIFOLD:MORE SPACIOUS, MORE VERSATILE





RANGE

K4.3 MANIFOLD KIT

NEW RANGE

Flush-mounting multiple shut-off manifold kit with 4+3 and 5+4 outlets



Includes:

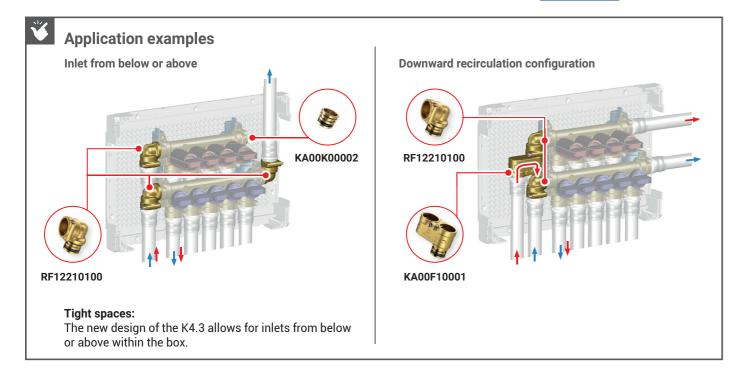
- Pair of DN10 manifolds with individual shut-off valves
- Box 310 x 210 x 85 mm
- Fixing bracket
- Site protection cover
- · Stickers for utility identification

⚠ Does not include:

- Cover flap D03 (see below)
- Fastec fittings (page 8)

	Cold	Hot		Conne
Kit code	outlets	outlets	DN	FAST
K403DF10200	4	3	DN10	FI
K403DF10100	5	4	DN10	FI
				0

	Connections	
ON	FASTEC®	Pack
DN10	FIB	5
DN10	FIB	5
	See page 8	



D03 Faceplate with magnetic door for K4.3 with 4+3 and 5+4 outlets

Door dimensions D03:

230 x 140 x 8.80 mm



Code	Finish	Pack
KPLD0301600	White	5
KPLD0301M00	Polished chrome	2 1
KPLD0301800	Silver	1
KPLD0301A00	Black Soft Touch	1

Accessories:

· Fixing screws

Flush-mounting multiple shut-off manifold kit with 6+5 outlets



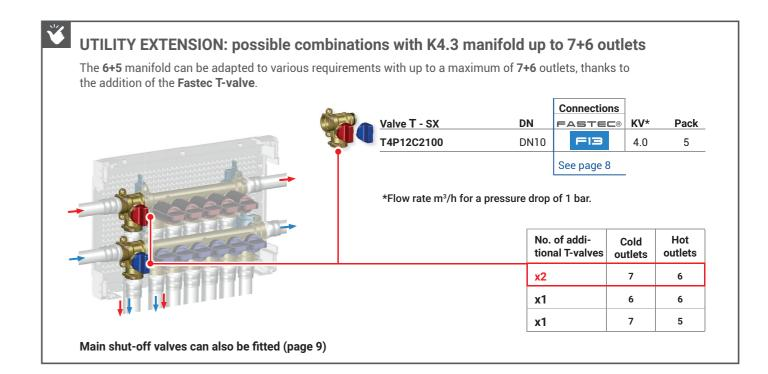
Includes.

- Pair of DN10 manifolds with individual shut-off valves
- Box 310 x 210 x 85 mm
- Fixing bracket
- · Site protection cover
- · Stickers for utility identification

•	Cover flap E03 (see below)
•	Fastec fittings (page 8)

A Does not include:

	Cold	Hot		Connections	
Kit code	outlets	outlets	DN	FASTEC®	Pack
K403EF10100	6	5	DN10	FIB	5
				See page 8	·



E03 Faceplate with magnetic door for K4.3 with 6+5 and 7+6 outlets

Door dimensions E03:



290 x 185 x 8.80 mm		Tiving serews	
Code		Finish	Pack
KPLE0301600	200	White	5
KPLE0301M00		Polished chrome	1
KPLE0301800		Silver	1
KPLE0301A00		Black Soft Touch	1

Accessories:


Fixing screws

6 FECO 7

ADAPTERS AND FITTINGS

FASTEC





	RF12210100	⊨1 ∋ 90°	M/F	10
	RF12310100	FI3 T	M/F/F	5
Page 1	KA00F10001	Dual joint Twi	in F/F/M	10
	KA00K00002	F 1 ∃ Plug	М	10

FIB	Thr	eaded fittings		
		Code	Description	Pack
1		KA00K00003	⊨1 ■ M x 1/2" M	10
		KA00K00013	M x 3/4" M	10
		RF12101000	FI M x 1/2" F	10
	RF12111000	F ■ M x 3/4" F	10	
		KA00K00004	F I∋ M x EK 3/4" F	10
0		RF122F0100	F 1 3 90° M x 1/2″ M	10
0	3	RF122F0200	90° M x 1/2" F	10

F13	Fittings for PEX	pipes	
	Code	Pipe Ø x Thickness	Pack
/36	RF12100100	=13 16 x 1.8	10
	RF12100200	□ 20 x 1.5	10
XPANSION RING	RF12100300	□ 25 x 2.3	5
	RF13M1210301	□□ 12 x 1.1	10
ΔΧΙΔΙ	RF13M1610301	= 13 16 x 1.5	10
CRIMP	RF13M2010301	⋿ 1 3 20 x 1.9	10
	RF13M1210401	□ 12 x 1.1	10
RADIAL CRIMP	RF13M1610401	=13 16 x 1.5	10
	RF13M2010401	⋿ 1 3 20 x 1.9	10

FI3 Fi	ttings for multi-	layer pipes	
_	Code	Pipe Ø x Thickness	Pack
	RF13M16101VA	FI⊒ 16 x 2.0	10
	RF13M16102VA	FI⊒ 16 x 2.25	10
	RF13M20101VA	□ 20 x 2.0	10
voilsiir	RF13M20102VA	□ 20 x 2.5	10
	RF13M26101VA	⊨ 26 x 3.0	5
-			
	511115MP	FI≡ 16 x 2.0	5
	511116MP	FI⊒ 16 x 2.25	5
	511118MP	FI⊒ 20 x 2.0	5
	511119MP	FI⊒ 20 x 2.25	5
IVAR	511120MP	□ 20 x 2.5	5
7.00	511121MP	⊨1 ⊒ 25 x 2.5	5
<u>-</u>	511122MP	⋿12 6 x 3.0	5
-		_ <u></u>	
	1651039	=1 ≡ 16 x 2.0	10
	1651040	□ 20 x 2.0	10
TTIEMME	1651041	╒ 26 x 3.0	5
	39342	FI⊒ 16 x 2.0	10

□ 20 x 2.0

39344

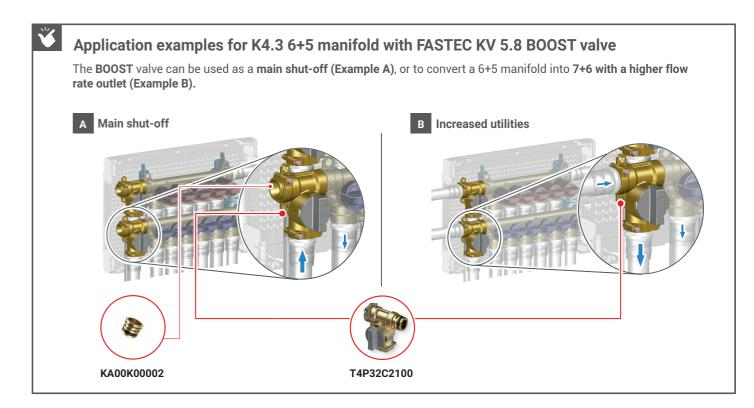
10


Fittings with Fastec connection for multi-layer pipes available from manufacturers						
C-COMISA HENCO APE						
Pipe Ø	Pip	e Ø	Pipe Ø			
16-20	16-2	0-26	16-20-26			
+G	F+	TE	CE:			
ALUPEX EXPRESS	JRG SANIPEX MT	LOGO	FLEX			
Pipe Ø	Pipe Ø	Pipe Ø	Pipe Ø			
16-20	16-20	20	16-20-25			

FIE KV 5.8 BOOST Valves

Codo	DNI	Connection	KV**	Dook
Code	DN	FASTEC®	ΚV	Pack
T4P32C2100	DN15	FIBF/M/F	5.8	10
*T4P32C3100	DN15	⋿ 1 3 M / F / F	5.8	10

- * For main RIGHT-HAND shut-off.
- ** Flow rate m³/h for a pressure drop of 1 bar.





§TECO

A COMPLETE RANGE FOR PRE-ASSEMBLED FLUSH MOUNTING







Via Sandro Pertini no. 39/41 25050 Provaglio d'Iseo (BS), Italy Tel. +39 030 6850510 | +39 030 6850555

info@tecosrl.it - www.tecosrl.it

